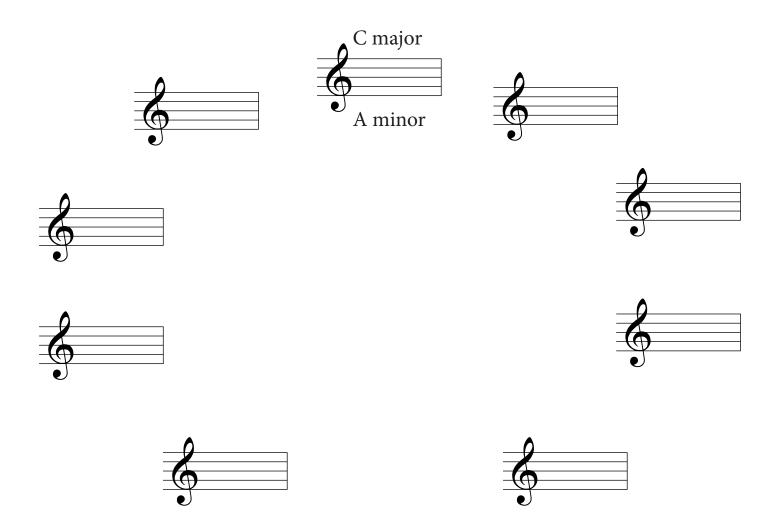
Name: \_\_\_\_\_

## Minor Sigs + Some Triads

## A. Circle of fifths

Fill in the key signatures for this part of the circle of fifths. Write the major scale each one represents above the staff and the minor key below it (like I've done for C major / A minor). The circle for minor keys is covered on pp. 40-41. As always you could copy this straight out of the book, but try to test your memory a little first.




## B. "Harmonic" Minors


Let's spell out a few more minor scales with the "harmonic" minor tweak (p. 39). You can apply all accidentals directly to the notes OR start with a key signature and add your extra raised  $\hat{7}$  on the note.

Example: F "harmonic" minor with key sig and raised leading tone





**BASS CLEF** 



## C. Major and Minor Triads

Let's do something new, makin' the two most popular triad types. These are documented on pp. 44-46. Watch your clefs because I'm going to alternate treble and bass.

